


Industrial Diesel Generator Set – KK9



Benefits & features

KOHLER premium quality

- Design offices using the latest technical innovations
- Modern fully certified factories
- A cutting-edge laboratory
- The generating set, its components and a wide range of options have been fully developed, prototype tested, factory built, and production tested

KOHLER premium performances

- Optimized and certified sound levels
- Reliable power, even in extreme conditions
- Optimized fuel consumption
- Compact footprint
- Best quality of electricity, high starting and loading capacity, according to ISO8528-5
- Robust base frames and high-quality enclosures
- Protection of installations and people
- Approved in line with the most stringent standards

Engines

- Premium level engines, in-house or from strong partners
- High power density, smallfootprint
- Low temperature startingcapability
- Long maintenance interval

Alternator

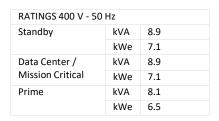
- Provide industry leading motor starting capability
- Made in Europe
- Excitation system to permit sustained overcurrent > 300% In, during 10 sec
- Built with a class H insulation and IP23

Cooling

- A flexible solution using an electrical driven radiator fan
- Designed or optimized by KOHLER
- High temperature and altitude product capacity available

Base frame and enclosure

- High quality steel with enhanced corrosion resistance
- Highly durable QUALICOAT-certified epoxy paint
- Minimum 1000 hours of resistance to salt spray in accordance with ISO12944
- Ergonomic access to allow easy maintenance and connection of the generator
- Robust design optimized for transportation



GENERAL SPECIFICATIONS

Engine brand	KOHLER KDI
Alternator commercial brand	KOHLER
Voltage (V)	400/230
Standard Control Panel	APM303, Terminal block, ,
Consumption @ 100% load ESP (L/h)	2.7
Consumption @ 100% PRP load (L/h)	2.5
Type of Cooling	Mechanical driven fan
Performance class	G2

GENERATOR SETS RATINGS

		Stand	ру		Center / n Critical	Pr	ime
Voltage	kWe	kVA	Amps	kWe	kVA	kWe	kVA
415/240	7.1	8.9	12	7.1	8.9	6.5	8.1
400/230	7.1	8.9	13	7.1	8.9	6.5	8.1
380/220	7.1	8.9	14	7.1	8.9	6.5	8.1
240 TRI	7.1	8.9	21	7.1	8.9	6.5	8.1
230 TRI	7.1	8.9	22	7.1	8.9	6.5	8.1
220 TRI	7.1	8.9	23	7.1	8.9	6.5	8.1
220/127	7.1	8.9	23	7.1	8.9	6.5	8.1

DIMENSIONS COMPACT VERSION			
Length (mm)	1220		
Width (mm)	700		
Height (mm)	920		
Tank capacity (L)	50		
Dry weight (kg)	290		
DIMENSIONS SOUNDPROOFED VERSION			
Type soundproofing	M125		
Length (mm)	1482		
Width (mm)	760		
Height (mm)	1030		
Tank capacity (L)	50		
Dry weight (kg)	390		
Acoustic pressure level @1m in dB(A) 50Hz (75% PRP)	67		
Acoustic pressure level @7m in dB(A) 50Hz (75% PRP)	54		

ECG EAST COAST GENERATORS

HIRE - SALES - SERVICE

Distributed By:

East Coast Generators Pty Ltd 83 - 89 Westgate Drive, Altona North, VIC 3025

Altona North, VIC 3025 Phone: 03 9369 8800

KOHLER,

Engine

General	
Engine brand	KOHLER KD
Engine ref.	KDW1003
Air inlet system	Athmo
Cylinders configuration	L
Number of cylinders	3
Displacement (L)	1.03
Bore (mm) * Stroke (mm)	75 * 77.6
Compression ratio	22,8 : 1
Speed (RPM)	1500
Maximum stand-by power at rated RPM (kW)	8.5
Frequency regulation, steady state (%)	+/- 2.5%
Injection Type	Indirect
Governor type	Mechanical
Air cleaner type, models	Dry
Fuel system	
Maximum fuel pump flow (L/h)	50
Consumption with cooling system	
Consumption @ 100% load ESP (L/h)	2.7
Consumption @ 100% PRP load (L/h)	2.5
Consumption @ 75% PRP load (L/h)	1.9
Consumption @ 50% PRP load (L/h)	1.3

Emissions

Lubrication System Oil system capacity including filters (L) 2.4 Min. oil pressure (bar) 1.4 Max. oil pressure (bar) 7 Oil sump capacity (L) 2.3 Oil consumption 100% ESP 50Hz (L/h) 0.04 Air Intake system Max. intake restriction (mm H2O) 200 Intake air flow (L/s) 12.8 Exhaust system PRP ESP 9 Heat rejection to exhaust (kW) Exhaust gas temperature (°C) 440 Exhaust gas flow (L/s) 30.7 Max. exhaust back pressure (mm H2O) 750 **Cooling system** Radiator & Engine capacity (L) 4.5 Fan power 50Hz (kW) 0.25 Fan air flow w/o restriction (m3/s) 0.85 Available restriction on air flow (mm H2O) Glycol-Ethylene Type of coolant Radiated heat to ambiant (kW) 1 Heat rejection to coolant HT (kW) 9 Max coolant temperature, Shutdown (°C) 110 80 Thermostat begin of opening HT (°C) Thermostat end of opening HT (°C)

Distributed By: ECC EAST COAST GENERATORS HIRE - SALES - SERVICE

East Coast Generators Pty Ltd 83 - 89 Westgate Drive, Altona North, VIC 3025

Phone: 03 93698800 E-mail:sales@eastcoastgenerators.com.au ABN 14 202 273 633, ACN 006 517 362

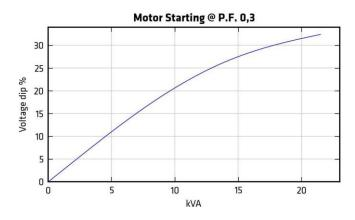
KOHLER,

Alternator Specifications

Industrial Diesel Generator Set – KK9 50 Hz

Alternator commercial brand	KOHLER
Alternator ref.	KH00260T
Number of pole	4
Number of bearing	Single Bearing
Technology	Brushless
Indication of protection	IP23
Insulation class	Н
Number of wires	12
Capacity for maintaining short circuit at 3 In for 10 s	Yes
AVR Regulation	Yes
Coupling	Direct
Application data	
Overspeed (rpm)	2250
Power factor (Cos Phi)	0.8
Voltage regulation at established rating (+/- %)	1.00
Wave form : NEMA=TIF	<45
Wave form : CEI=FHT	<2
Total Harmonic Distortion in no-load DHT (%)	2,7
Total Harmonic Distortion, on linear load DHT (%)	2,8
Recovery time (Delta U = 20% transcient) (ms)	200
Performance datas	
Continuous Nominal Rating 40°C	0
(kVA)	8
Unbalanced load acceptance ratio (%)	100

Peak motor starting (kVA) based on x% voltage dip power factor at 0.3



Alternator Standard Features

- All models are brushless, rotating-field alternators
- NEMA MG1, IEEE, and ANSI standards compliance for temperature rise and motor starting
- The AVR voltage regulator provides superior short circuit capability
- Self-ventilated and dip proof construction
- Sustained short-circuit current of up to 300% of the rated current for up to 10 seconds
- Superior voltage waveform

Note: See Alternator Data Sheets for alternator application data and ratings, efficiency curves, voltage dip with motor starting curves, and short circuit decrement curves.

East Coast Generators Pty Ltd 83 - 89 Westgate Drive, Altona North, VIC 3025

Phone: 03 93698800

E-mail:sales@eastcoastgenerators.com.au Web:www.eastcoastgenerators.com.au ABN 14 202 273 633, ACN 006 517 362

Distributed By:





Dimensions compact version

Length (mm) * Width (mm) * Height (mm)	1220 * 700 * 920
Dry weight (kg)	290
Tank capacity (L)	50
Dimensions soundproofed version	
M125	
Length (mm) * Width (mm) * Height (mm)	1482 * 760 * 1030
Dry weight (kg)	390
Tank capacity (L)	50
Acoustic pressure level @1m in dB(A) 50Hz (75% PRP)	67
Measured acoustic power level (Lwa) 50Hz (75% PRP)	82.92
Acoustic pressure level @7m in dB(A) 50Hz (75% PRP)	54

Distributed By: ECG EAST COAST GENERATORS HIRE - SALES - SERVICE

East Coast Generators Pty Ltd 83 - 89 Westgate Drive, Altona North, VIC 3025

Phone: 03 93698800



Basic terminal block



APM303



It is used as a basic terminal block for connecting a control unit. Offers the following functions:

- emergency stop button
- customer connection terminal block
- CE certified

The APM303 is a versatile unit which can be operated in manual or automatic mode. It offers the following features:

- Measurements: phase-to-neutral and phase-to-phase voltages, fuel level (In option : active power currents, effective power, power factors, Kw/h energy meter, oil pressure and coolant temperature levels)
 Supervision: Modbus RTU communication on RS485
- Reports: (In option : 2 configurable reports)
- Safety features: Overspeed, oil pressure, coolant temperatures, minimum and maximum voltage, minimum and maximum frequency (Maximum active power P<66kVA)
- Traceability: Stack of 12 stored events

For further information, please refer to the data sheet for the APM303

APM403



BASIC GENERATING SET AND POWER PLANT CONTROL

The APM403 is a versatile control unit which allows operation in manual or automatic mode

- Measurements : voltage and current
- kW/kWh/kVA power meters
- Standard specifications: Voltmeter, Frequency meter.
- Optional : Battery ammeter.
- J1939 CAN ECU engine control
- Alarms and faults: Oil pressure, Coolant temperature, Overspeed, Startup failure, alternator min/max, Emergency stop button.
- Engine parameters: Fuel level, hour counter, battery voltage.
- Optional (standard at 24V): Oil pressure, water temperature.
- Event log/ Management of the last 300 genset events.
- Mains and genset protection
- Clock management
- USB connections, USB Host and PC,
- Communications : RS485 INTERFACE
- ModBUS protocol /SNMP
- Optional : Ethernet, GPRS, remote control, 3G, 4G,
- Websupervisor, SMS, E-mails



Distributed By:

East Coast Generators Pty Ltd 83 - 89 Westgate Drive, Altona North, VIC 3025

Phone: 03 93698800



STANDARD SCOPE OF SUPPLY

All our gensets are fitted with:

- Industrial water cooled DIESEL engine
- Electric starter & charge alternator
- Standard air filter
- Schneider or ABB electric circuit breaker, adapted to the short-circuit current of the generating set
- Single bearing alternator IP 23 T° rise/ insulation to class H/H
- Welded steel base frame with 85% vibration attenuation mounts
- 4 lifting points on the chassis, lifting bar on the top included from 165 kVA ESP or optional
- highly durable QUALICOAT certified epoxy paint
- frame height optimized to allow it to be moved safely by forklift
- enclosure made of new high-quality European steel with enhanced corrosion resistance
- IP 64 locks, made from stainless materials
- enclosures and base frames tested and analyzed by the French Corrosion Institut
- 100% of tanks tested for permeability
- Personal protection ensured by protective grilles on hot and rotating parts
- Separate 9 dB(A) silencer
- Fuel tank welded inside the genset frame
- Retention bund included for gensets up to 110 kVA ESP
- Charged DC starting battery with electrolyte
- Emergency stop button on the outside
- Flexible fuel lines & lub oil drain cock
- Exhaust outlet with flexible and flanges
- User's manual (1 copy)
- Packing under plastic film
- Delivered with oil and antifreeze liquid

CODES AND STANDARDS

Engine-generators set is designed and manufactured in facilities certified to standards ISO9001:2015 & ISO14001:2015. The generator sets and its components are prototype-tested, factory built and production tested and are in compliance with the relevant standards:

- Machinery Directive 2006/42/EC of May 17th 2006
- EMC Directive2014/30/UE
- Safety objectives set out in the Low Voltage Directive 2014/35/UE
- EN ISO 8528-13, EN 60034-1, EN 61000-6-1, EN 61000-6-2, EN 61000-6-3, EN 55011, EN 1679-1 et EN 60204-1

POWER RATINGS DEFINITION according to ISO8528-1 (2018-02 edition) and ISO-3046-1

Emergency Standby Power (ESP): The standby rating is applicable to varying loads for the duration of a power outage. There is no overload capability for this rating. Average load factor per 24 hours of operation is <85%.

Prime Power (PRP): At varying load, the number of generator set operating hours is unlimited. A 10% overload capacity is available for one hour within 12 hour of operation. Average load factor per 24 hours of operation is <75%.

Data Center Power (DCP): Data center power is defined as being the maximum power which a generating set is capable of delivering while supplying a variable or continuous electrical load and during unlimited run hours. Depending on the sites to supply and the availability of reliable utility, the generating set manufacturer is responsible to define what power level is able to supply to fulfil that requirement including hardware or software or maintenance plan adaptation.



East Coast Generators Pty Ltd 83 - 89 Westgate Drive, Altona North, VIC 3025

Phone: 03 93698800



TERMS OF USE

According to the standard, the nominal power assigned by the genset is given for 25°C Air Intlet Temperature, of a barometric pressure of 100 kPA (100 m A.S.L), and 30% relative humidity. For particular conditions in your installation, refer to the derating table.

WARRANTY INFORMATIONS

Standard Warranty Period:

- for Products in "back-up" service
 - o 30 months from the date the Product leaves the plant
 - o 24 months from the Product's commissioning date
 - 1,000 running hours

The warranty expires when one of the above conditions is met.

- for Products in "prime" or "continuous" service (continuous supply of electricity, either in the absence of any normal electricity grid or to complement the grid),
 - o 18 months from the date the Product leaves the plant
 - 12 months from the Product's commissioning date
 - 2,500 running hours

The warranty expires when one of the above conditions is met.

For more details regarding conditions of application and scope of the warranty please refer to our General "terms & conditions of sales".

Reference Conditions: 25°C Air Inlet Temperature, 40°C Fuel Inlet Temperature, 100 kPa Barometric Pressure; 10.7 g/kg of dry air Humidity. Intake Restriction set to maximum allowable limit for clean filter; Exhaust Back pressure set to maximum allowable limit.

Data was taken from a single engine test according to the test methods, fuel specification and reference conditions stated ab ove and is subjected to instrumentation and engine-to-engine variability. Test conducted with alternate test methods, instrumentation, fuel or reference conditions can yield different results. Data and specifications subject to change without notice.



East Coast Generators Pty Ltd 83 - 89 Westgate Drive, Altona North, VIC 3025

Phone: 03 93698800