Alternator ref. KH01421T Alternator type KH01421TN4N



-GENERAL CHARACTERISTICS-

Voltage Type (V)400/230Altitude (m)0-1000Number of PhaseThree phaseAVR RegulationYesNumber of pole4Indication of protectionIP23

Capacity for maintaining short circuit at 3 In for 10 s

Winding type

Standard

Efficiency & Power

Frequency (Hz) 50 Hz Nominal voltage (V) 400

		С	Class F	Class B		
	125°C/ 40°C	130°C/ 25°C	150°C/ 40°C	163°C/ 27°C	105°C/ 40°C	80°C/ 40°C
	continuous	standby	standby	standby	continuous	continuous
Nominal Rating(Kva)	250	250	265	275	228	200
Nominal Rating(KW)	200	200	212	220	182.4	160
Efficiency 100%	92.7	92.7	92.5	92.4	93	93.3

<2.5

-ELECTRICAL CHARACTERISTICS-

Total Harmonic Distortion, on linear load DHT (%)

Voltage regulation at established rating (+/-%) 0.5 **Insulation class** Н T° class (H/125°), continuous 40°C H / 125°K T° class (H/163°C), standby 27°C H / 163°K Wave form: NEMA=TIF <50 Unbalanced load acceptance ratio (%) 100 **Number of wires** 12 Total Harmonic Distortion in no-load DHT (%) <2.5 <2 Wave form: CEI=FHT

Technology Without collar or brush

L-L Harmonic Maximum - Single (%) 18
Deviation Factor (%) 3

Shaft Current

Main Stator Capacitance to ground (mdf)

Reactances

Direct axis synchro reactance unsaturated (Xd) (%)	369
Direct axis transcient reactance saturated (X'd) (%)	15
Direct axis subtranscient reactance saturated (X"d) (%)	12
Quadra axis synchro reactance unsaturated (Xq) (%)	188
Quadra axis subtranscient reactance saturated (X"q) (%)	15.9
Zero sequence reactance unsaturated (Xo) (%)	0.6
Negative sequence reactance saturated (X2) (%)	13.98

Short circuit ratio

Short circuit ratio (Kcc) 0.364
Subtranscient time constant (T"d) (ms) 10

Alternator ref. KH01421T Alternator type KH01421TN4N



Short circuit transcient time constant (T'd) (ms)	100
Open circuit time constant (T'do) (ms)	2452
Subtranscient time constant (T"q) (ms)	10
Leakage stator reactance (Xa)(%)	0.75
Stator Resistance (Ra)(%)	0.025
Armature time constant (Ta) (ms)	15
No load excitation current (io) (A)	0.78
Full load excitation current (ic) (A)	3.32
Full load excitation voltage (uc) (V)	44.6
Heat rejection (W)	15628.55
No load losses (W)	3658.3
Stator resistance (for 20°C ambient) (Ω)	0.01622
Rotor resistance (for 20°C ambient) (Ω)	0.29272
Exciter resistance - stator/inductor (for 20° ambient) (Ω)	14.42
Exciter resistance - rotor/armature (for 20° ambient) (Ω)	0.032
Recovery time (Delta U = 20% transcient) (ms)	500
Engine start (Delta U = 20% perm. or 30% trans.) (kVA)	561.56
Transcient dip (4/4 load) - PF : 0,8 AR (%)	13

Additional electrical characteristics-

Winding X1, X2 auxiliary resistance (for 20° ambient) (Ω) 0 Auxiliary winding X1, X2 excitation voltage at no load (V) 0 Auxiliary winding X1, X2 excitation voltage on load (V) Winding Z1, Z2 auxiliary resistance (for 20° ambient) (Ω) 0 Auxiliary winding Z1, Z2 excitation voltage at no load (V) 0 Auxiliary winding Z1, Z2 excitation voltage on load (V)

-MECHANICAL CHARACTERISTICS-

Number of bearing1Overspeed (rpm)2250CouplingDirect

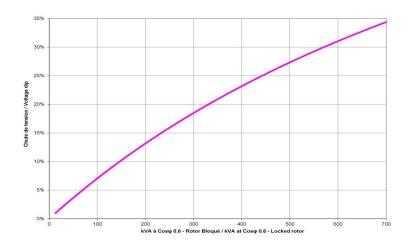
Alternator ref. Alternator type

KH01421T KH01421TN4N

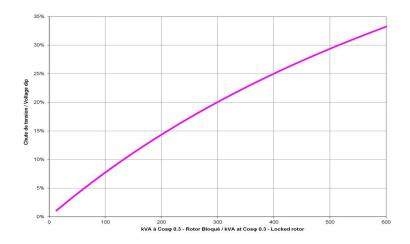


-TECHNICAL CURVES-

Motor starting curve locked rotor (0,6PF)



Motor starting curve locked rotor (0,3PF)

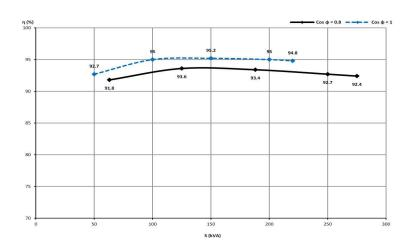


Alternator ref.
Alternator type

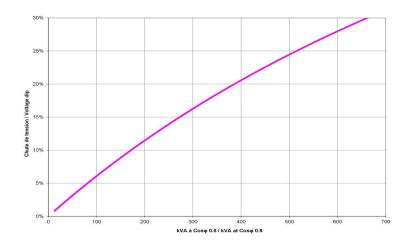
KH01421T KH01421TN4N



Efficiencies curve (by excitation system)



Loading curve (by excitation system)



Alternator ref. KH01421T Alternator type KH01421TN4N



Short circuit curve at no load and rated speed

Influence due to connection

Curves shown are for star (Y) connection

For other connections, use the following multiplication factors:

Series delta : current value x 1.732

- Parallel star : current value x 2

Influence due to short-circuit

Curves are based on a three-phase short-circuit. For the other types of short-circuit, use the following multiplication factors :

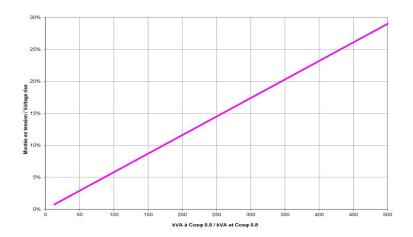
(*) Capacity for maintaining short circuit at 3 In for 10 s = YES

Alternator ref.
Alternator type

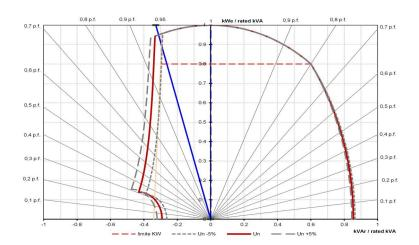
KH01421T KH01421TN4N



Rejection curve (by excitation system)



Capability curve (PQ diagram)

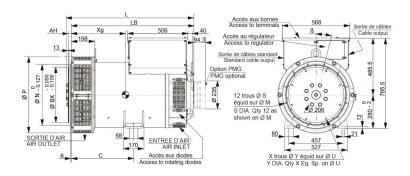


Alternator ref. KH01421T Alternator type KH01421TN4N



DIMENSIONS-

Overall dimension drawing (Single bearing)



Dimensio	ns (mn	1)							Accouplemen	t / Cou	ıpling		
Type		L sans/w	ithout PMG	LB	Xq	С	Masse/We	ight (kg)	Disque / Flex p	late	11 1/2	14	18
ALT -KH0	1100	944	1**/935	892	408	429	56	9	Bride/Flange S.	A.E 3	X		
ALT -KH0	1220	944	1**/935	892	414	429	59	19	Bride/Flange S.A		X		
ALT -KHO	1420	944	1**/935	892	423	429	674		Bride/Flange S.A.E 1		X	X	
ALT -KH0	1421	944	1**/935	892	423	429	68	12	Bride/Flange S.	A.E 1/2		X	
ALT -KH0	1640	989	9**/980	937	445	429	75	i4	Bride/Flange S.	A.E 0		X	X
ALT -KH0	1641	989	9**/980	937	445	429	75	i4					
ALT -KHO	2100*	1084	1**/1075	1032	493	525	88	18					
ALT -KH0	2101*	1084	1**/1075	1032	493	525	88	18					
Bride / Fla	inge (n	nm)					Disque / Fl	ex plate	(mm)				_
S.A.E.		P	N	M	S	β°	S.A.E.	BX	U	Х	Y		AH
3	600*	**/641	409.575	428.625	11	15°	11 1/2	352.42	333.38	8	11		39.6
2	600*	**/641	447.675	466.725	11	15°	14	466.73	438.15	8	14		25.4
1	600*	**/641	511.175	530.225	12	15°	18****	571.5	542.92	6	17		15.7
1/2	7	13	584.2	619.125	14	15°							
0	7	13	647.7	679.45	14	11° 15'							

^{*} Hauteur d'axe = 355 mm disponible en option
* Shaft height = 355 mm optional

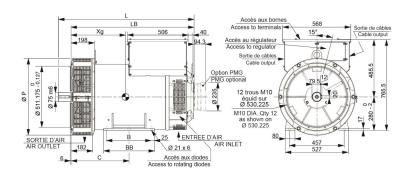
** Dimensions avec SAE 11.5 *** Dimension spécifique LSA 463 S2/S3/S4 **** Option

Dimensions with SAE 11.5 * Specific dimension LSA 463 S2/S3/S4 **** Optional

Alternator ref. KH01421T Alternator type KH01421TN4N



Overall dimension drawing (Two bearings)



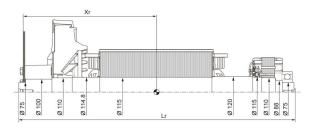
Type	L sans/without PMG	LB	C	BB	В	D	Xq	Masse/Weight (kg
ALT -KH01100	997	892	389	368	318	600	413	569
ALT -KH01220	997	892	389	368	318	600	418	599
ALT -KH01420	997	892	389	368	318	600	427	674
ALT -KH01421	997	892	389	368	318	640	427	682
ALT -KH01640	1042	937	389	368	318	640	449	754
ALT -KH01641	1042	937	389	368	318	640	449	754
ALT -KH02100	1137	1032	485	424	374	640	496	888
ALT -KH02404	1127	1022	40E	424	374	640	400	999

Alternator ref. KH01421T Alternator type KH01421TN4N



-TORSIONAL ANALYSIS DATA-

Rotation part drawing for torsional vibration calculation (Single bearing)

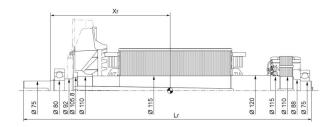


	F	lex plate - Disq	ue S.A.E. 11 1	11 1/2 Flex plate - Disque S.A.E. 14				
Туре	Xr	Lr	M	J	Xr	Lr	M	J
ALT - KH01100	386	928	245	2.45	372	928	245	2.61
ALT - KH01220	394	928	257	2.69	380	928	257	2.85
ALT - KH01420	405	928	277	2.98	391	928	277	3.14
ALT - KH01421	405	928	278	3.05	391	928	278	3.21
ALT - KH01640	433	973	308	3.35	419	973	308	3.51
ALT - KH01641	433	973	308	3.35	419	973	308	3.51
ALT - KH02100	481	1068	363	4.08	467	1068	363	4.24
ALT - KH02101	481	1068	363	4.08	467	1068	363	4.24

Alternator ref. KH01421T Alternator type KH01421TN4N



Rotation part drawing for torsional vibration calculation (Two bearings)



Type	V-	1.4		
туре	Xr	Lr	M	J
ALT -KH01100	415	990	218	2.28
ALT -KH01220	421	990	230	2.52
ALT -KH01420	430	990	250	2.81
ALT -KH01421	430	990	251	2.88
ALT -KH01640	456	1035	281	3.18
ALT -KH01641	456	1035	281	3.18
ALT -KH02100	503	1130	337	3.91
ALT -KH02101	503	1130	337	3.91